



FROM MAXIMUM PAYLOAD TO MAXIMUM VOLUME



# MaxiSpeed Range

The MaxiSpeed curtainsider represents the ideal answer to the logistical and just in time obligations: ease of loading and discharging, reduction of idle time, increasing productivity. The MaxiSpeed range offers transport solutions from maximum payload to maximum volume:

CLASSIC, Economical multi purpose.

EASY, Polyvalent with variable heights.

LIFTOP, For more loading height.

COILER, Dedicated to steel products.







Running gear, the top technology from the major axle manufacturers



Fully welded platform structure with I-beam cross bearers at a pitch of 400 mm



#### **ROBUST**

## Designed to last

The requirements of the transporters have largely changed these last years and have reverted back to a requirement of robustness, with no premature wear and risk of standstill of the trailers. With vehicles exploited full time, immobilisations are extremely costly.

Since always, FRUEHAUF designs and manufactures vehicles of which the robustness is highly appreciated in the market. Our fully welded chassis frames, our sturdy floors and our strong body design are perfectly adapted to intensive and heavy duty use.




Side posts in high tensile steel strongly locked onto the siderave



Laminated hardwood floor 35 mm thick with steel omega profiles



Reinforced and corrugated front wall in steel or in aluminium



# MaxiSpeed Range

**SAFETY** 

The MaxiSpeed range has been designed for maximum safety around two major aspects:

- Safety of the operators in touch with the vehicle, by the ergonomics of the components and adapted equipment.
- Safety in road behaviour by the integration of electronic driver assistance systems, increasing the passive and active safety of the vehicle.

#### **SAFETY OF THE OPERATORS:**



Adjustment to dock level from inside the trailer



Automatic actioning of the parking brake



Universal lashing system



Safe release of stanchions under pressure

# **SAFETY IN ROAD BEHAVIOR:**



Electronic operated brakes and stability system



Protection against reversing accidents



Maintains tyres automatically at the correct pressure



Monitors tyre pressure and temperature

# The FRUEHAUF style

To design vehicles adapted to the requirements of our clients also means to propose vehicles which can please from an aesthetical viewpoint.

The FRUEHAUF style has always integrated the aesthetics in the design and manufacturing of its products.



#### **ADAPTABILITY**

From side loading of light weight products, to frequent loading with heavy forklift trucks on the floor: the diversity of these types of transport requires perfectly adapted trailers.

A single standard model can not optimally fulfil both requirements.

Fruehauf proposes thus in standard several alternatives for floor, front wall and side walls.

#### **FLOOR:**

FROM TRADITIONAL TILL MOST DEMANDING




Mixed aluminium/wood for maximum payload

Solid hardwood planks resistant against punching

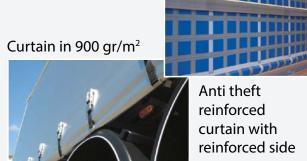
## **FRONTWALL:**


THE CHOICE OF AESTHETICS AND TYPE OF USE



#### **SIDE CURTAINS:**

FROM 900 gr/m<sup>2</sup> CURTAINS TILL REINFORCED SIDE WALL WITH DROP SIDES











# CLASSIC

# **ECONOMICAL MULTI PURPOSE**

The easy handling and the speedy and safe opening and closing make the MaxiSpeed CLASSIC largely multipurpose and perfectly suitable for all traditional types of transports: Industrial supplies, Long distance, Groupage and Distribution.



7 MODELS FROM 2700 TO 2900 MM			
SIDE ACCESS HEIGHT / NECK THICKNESS			
EUROTRAILER – Coupling height 1100 mm	MAXITRAILER - Coupling height 1000 / 1050	MEGATRAILER – Coupling height 950 mm	
2700 / 150 mm	2750 / 150 mm		
2750 / 120 mm	2800 / 120 mm	2900 / 90 mm	
2800 / 90 mm	2850 / 90 mm		

# E A S Y

#### THE POLYVALENT CURTAINSIDER



The MaxiSpeed EASY is the solution for a large variety of cargo flows, from the maxi-volume of the automotive industry to the maxi-weight of full trailer loads.

Height adjustable from 2,75m to 3,05m on the front wall and from 2,90m to 3,05m at the rear, within the European 4m overall height.





Fixed height alu doors







#### 1 POLYVALENT MODEL - MULTIPLE COUPLING HEIIGHTS

SIDE ACCESS HEIGHT / CHASSIS NECK THICKNESS			
EUROTRAILER – Coupling 1100 mm	MAXITRAILER - Coupling 1000 / 1050 mm	MEGATRAILER – Coupling 950 mm	
FRONT 2750 to 3050 / 90 mm	FRONT 2800 to 3050 / 90 mm	FRONT 2900 to 3050 / 90 mm	
REAR 2900 to 3050 mm	REAR 2900 to 3050 mm	REAR 2900 to 3050 mm	

# LIFTOP

# Lifting handle in each corner 60 80 90

# 2 height positions 4 meters and + 50 mm

# Roof thickness of 45 mm over the full internal width





# VOLUMINOUS TRANSPORTS FOR THE AUTOMOTIVE INDUSTRY

The mechanical roof lifting system allows to increase the side access height for loads with large heights, in total safety and within the 4 meters overall height.



# 2 MODELS FROM 2850 TO 3000 MM Single or dual ride height

SIDE ACCESS HEIGHT / NECK THICKNESS			
MAXITRAILER – Coupling height 1000 / 1050 mm	MEGATRAILER – Coupling height 950 mm		
2850 / 150 mm	2950 / 90 mm		
2900 / 90 mm	3000 / 90 mm		

# COILER

Transport of steel products is regulated by extremely severe safety and product protection rules. The MaxiSpeed COILER fulfils all these requirements while guaranteeing optimal productivity for industrial loads.

PERFORMANCE IN STEEL PRODUCTS TRANSPORT



#### MAXIMUM PAYLOAD

The rigidity of the chassis needed for transport of coils is assured by the use of high tensile steels.

#### INTERNAL HEIGHT MAINTAINED

The chassis neck thickness allows a standard side-access height, compatible with most current palletised freight.



Strong and light weight

# Functional and

Numerous optional accessories can be integrated in our vehicles to make usage easier or to adapt these to specific operational needs :

# **REINFORCED PROTECTION**







- Storage of the different accessories
- Securing of the freight
- Protection and additional reinforcements
- Handling of the freight



# **STORAGE MEANS**














# practical options

# SAFETY OF THE CARGO

















# **ADDITIONAL EQUIPMENT**

















# Non binding document. Printed on paper from sustainably managed forests. Visual © Fotolia.

# Services

Maintenance, repair, spare parts, used trailers and finance: FRUEHAUF assures you professional assistance and performing services.



#### **MAINTENANCE REPAIRS**

Our network of 500 Service Centres in Europe gives you quick and efficient service on all types of vehicles in your vicinity.

To locate your nearest Service Centre: www.fruehauf.com/centres-service



#### **SPARE PARTS**

The Spare Parts Department guarantees the supply of original manufacturers components, wear parts immediately available from your local Service Point, delivery within 24 hours of specific parts. Identification and ordering on line of all parts for vehicles up to 15 years old.

www.fruehauf.com/servicepro



#### **USED VEHICLES**

The used vehicle Department offers a wide choice of vehicles and the professionalism of a leader: complete information on the status of the vehicle, a procedure of intake control covering 30 points (chassis, tyres, brakes, suspension, body), a specialised workshop to adapt the vehicle to your needs, an on-line offer.

www.fruehauf.com/occasions



#### **FINANCING**

In close partnership with the larger finance institutions, our specialised Department will recommend the financing method adapted to your needs: Hire-purchase, Conventional credit, Financial lease or Operational lease.

www.fruehauf.com/financement



Your Fruehauf contact person

24 à 28, avenue Jean Mermoz - BP 209 - 89002 AUXERRE CEDEX - FRANCE Tél. : + 33 (0) 3 86 94 42 42 - Fax : + 33 (0) 3 86 48 32 11